WRSR Series

Rectangular Wireless Charging Coils (Receiving)

Signal's Wireless Rectangular Charging Coil (WRSR) Series are receiving rectangular wireless charging transmission coils, available in single windings configuration. The WRSR Series allows power to be transmitted wirelessly through inductive coupling to charge an array of products.

The WRSR Series transmitter coils utilize inductive coupling to transfer signals, data and power from one source to another.

The advantages of the WRSR's use of inductive coupling eliminates conductive connections and traditional wiring, seamlessly transferring data and power while avoiding the mechanical abrasion, corrosion and wearing- out of conductive contacts. The fixed-in position inductive coils are non-moving, resistant to vibration and corrosion, and are designed for reliability and longevity.

General Features

- Single coil, four layers
- Pin cooling technology and tight pin tolerance control within ±1.0 mm after the tin immersion process
- Inductance tolerance: Rectangular core shape
- Size and shape characteristics are customizable
- Low profile & high mechanical intensity
- Qi standard compliance
- RoHS and REACH compliant

Specifications

- Impedance range: 11 to 16.7 ohms at 125 kHz
- I sat range: 4.0 to 6.0 A
- Operating Temperature Range: -25 °C to +105 °C
- Storage Temperature Range: -40 °C to +85 °C

Applications

- Mobile phones, tablets & gaming controllers
- Digital cameras, consumer electronics
 - Smart accessories, wearable devices
- Wireless charging devices
- Drones, toothbrushes, robotic cleaners
- Health & fitness





belfuse.com/signal

WRSR Series

PRODUCT IDENTIFICATION

<u>W R S R</u> - <u>12R0 K</u> - <u>13</u>

```
(1) (2) (3) (4) (5) (6) (7)
```

- (1) Type: Wireless Charging Coil
- (2) Location: R = Receiver
- (3) Number of Windings: S = Single
- (4) Winding Core Shape: R = Rectangular

MECHANICAL SPECIFICATIONS

Dimensions are in mm.

Part Number	Α	В	C *	D	Е	F
WRSR-11R0K-16	34.0 ± 0.5	26.7 ± 0.3	0.92 ± 0.3	25.0 ± 2.0	5.0 Ref	5.0 ± 2.0
WRSR-12R0K-13	48.0 ± 0.5	32.0 ± 0.3	1.06 Max	25.0 ± 2.0	5.0 Ref	5.0 ± 2.0
WRSR-16R7K-11	38.5 Max	30.5 Max	1.06 Max	25.0 ± 2.0	5.0 Ref	5.0 ± 2.0

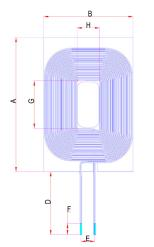
(5)

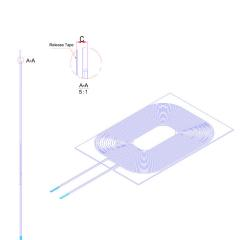
(6)

(7)

* C size does contain release paper

DIMENSIONS





COIL UNIT ASSEMBLY

Inductance: 12R0 = 12.0 µH

Qi standard code or other

Inductance Tolerance: K: ±10%

ELECTRICAL SPECIFICATIONS

Electrical specifications measured at 25°C / RH 65% unless otherwise stated.

Part Number	L (± 10%)	DCR (Max)	Q (Typ)	l rms (Max) @ 40°C	lsat (Typ)	Operating Temperature	Test Condition
WRSR-11R0K-16	11.0 μH	200 mΩ	30	2.5 A	4.0 A	-25 to 105°C	125 kHz / 10 mA
WRSR-12R0K-13	12.0 µH	200 mΩ	33	3.0 A	6.0 A	-25 to 105°C	125 kHz / 10 mA
WRSR-16R7K-11	16.7 μH	430 mΩ	32	2.5 A	4.0 A	-25 to 105°C	125 kHz / 10 mA

Operating temperature only for product structure & electrical parameters.






Custom versions available upon request.

128 Atlantic Avenue, Lynbrook, NY 11563 Toll Free 866-239-5777 | Tel 516-239-5777 | Fax 516-239-7208 sales@signaltransformer.com | techhelp@signaltransformer.com

belfuse.com/signal



About Signal Transformer

Signal Transformer is known as the world's leader of wire wound magnetic solutions since 1959. With over 50 years of experience manufacturing transformers, chokes, inductors and custom or modified standard products. Signal offers not only the most comprehensive line of certified standard power conversion products, with our vast engineering, manufacturing and regulatory resources; Signal Transformer excels in the design and manufacturer of cost effective, specialized platforms.



For more information, please contact us:

128 Atlantic Avenue Lynbrook, NY 11563

Toll Free +1 866-239-5777 Tel +1 516-239-5777 Fax +1 516-239-7208

sales@signaltransformer.com techhelp@signaltransformer.com

belfuse.com/signal

